




Website: www.louvre.co.uk Email: sales@louvre.co.uk

Glazing Frame

Aluminium Louvres









Glazing Frame Types

Aluminium extrusions type 6063-T6 to BS1474 Louvres for glazing into standard 28mm or 32mm glazing pocket/rebate

BL050-F024G- 50.8mm deep glazing frame to suit a 24mm glazing pocket **BL050-F028G-** 50.8mm deep glazing frame to suit a 28mm glazing pocket **BL050-F032G-** 50.8mm deep glazing frame to suit a 32mm glazing pocket

Aluminium Louvres with 45mm deep blades at an incline of 45°, a front lip of 12mm, and pitched at 50mm spacing, set in a 50.8mm deep glazing frame to suit a 24mm/28mm/32mm glazing pocket. Blades are fixed with aluminium clips to the frame jambs. As standard, the louvres are complete with galvanised steel bird guard, with 12.7mm x 12.7mm apertures attached to the rear of the blades.

BL50D-F099G- 99mm deep frame to suit a 28mm glazing pocket (can be packed to 32mm) Aluminium Louvres with 88.6mm deep blades at an incline of 45°, a front lip of 12mm, and pitched at 50mm spacing, set in a 99mm deep glazing frame to suit a 28mm glazing pocket. Blades are fixed with aluminium clips to the frame jambs. As standard, the louvres are complete with galvanised steel bird guard, with 12.7mm x 12.7mm apertures attached to the rear of the blades.

Nominal free area:	F024G/F028G/F032G:	51.8% with bird guard fitted
	F099G:	51.2% with bird guard fitted

Maximum BSRIA weather test rating(simulated rainfall of 75mm/hr, wind speed of 13m/sec)BL050 F028G:96.95% (Class B) with standard bird guard fitted
100% (Class A) with standard insect mesh fitted

BL50D F099G: 99.49% (Class A) with standard bird guard fitted 100% (Class A) with standard insect mesh fitted

Coefficient Data (includes bird mesh)

BL050: 0.287 Ce (intake) 0.288 Cd (exhaust)

BL50D: 0.189 Ce (intake) 0.207 Cd (exhaust)

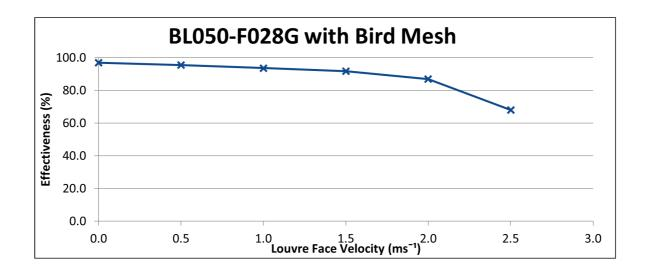
Guard (mesh) Options:

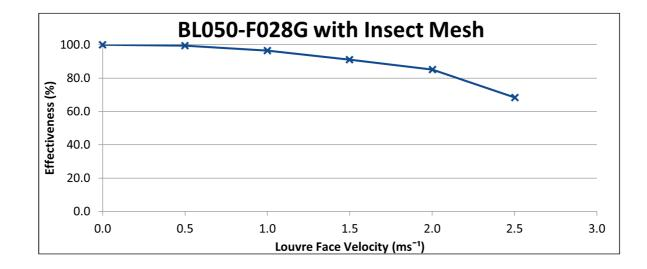
Bird Guard– Galvanised steel with 12.7mm x 12.7mm apertures Vermin Guard– Galvanised steel with 6.35mm x 6.35mm apertures Insect Mesh– PVC coated fibre glass or stainless steel or HDPE options





BSRIA Weather Louvre Water Penetration Test Results

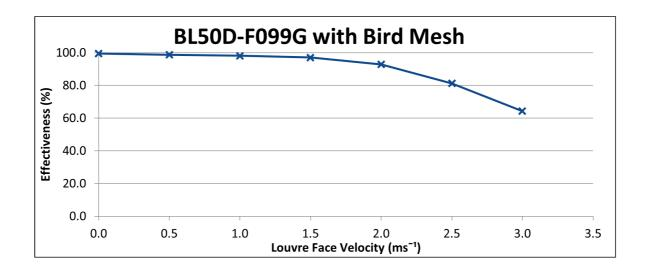


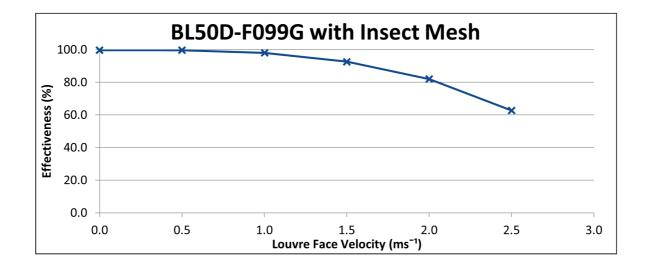






BSRIA Weather Louvre Water Penetration Test Results







BL050-F028G Aluminium Louvre







BL050-F032G Aluminium Louvre







BL50D-F099G Aluminium Louvre







